Heart Shape Breathing Lamp DIY Kit

1. Introduction

Light brightness automatically changes.

This is a DIY Heart Shape breathing lamp kit parts . You need solder it by yourself.

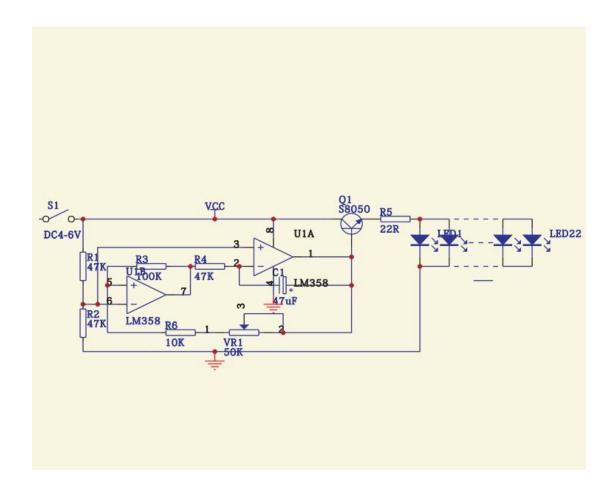
2.Parameter

NO.	Parameters	Value
1	Name	Heart shape led
2	Operating voltage	DC 4-6V
3	Difficulty of welding machine	Easy
4	Circuit board size	50.7*50.7mm
5	Packing weight	13g/kit

3. Warm tips

This is the delivery suite of parts, you need welding installation. SCM has written code, successfully tested.

4.Schematic




5.Component listing


NO.	Component Name	PCB Marker	Parameter	QTY
1	Metal Film Resistor	R5	22R	1
2	Metal Film Resistor	R6	10K	1
3	Metal Film Resistor	R1,R2,R4	47K	3
4	Metal Film Resistor	R3	100K	1
5	Electrolytic Capacitor	C1	47UF	1
6	Potentiometer	VR1	50K	1
7	LM358	U1	DIP-8	1
8	Power Switch	S1	6P	1
9	S8050	Q1	TO-92	1
10	LED	LED1-LED22	5mm	22
11	PCB			1

NOTE:Users can complete the installation by PCB silk screen and component listing.

6.Installation Steps

















7.Effect demonstration(Only for appreciation.Please choose to buy color)



